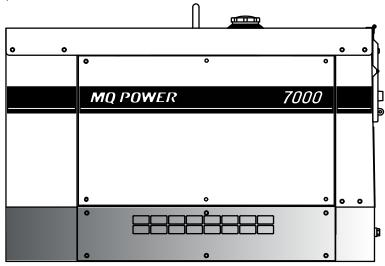


# **WhisperWatt™**

Prime Rating — 6 kW (6 kVA) Standby Rating — 7 kW (7 kVA) Single-Phase, 60 Hertz, 1.0 PF



#### STANDARD FEATURES

- Heavy duty, 4-cycle, liquid-cooled diesel engine provides maximum reliability.
- EPA emissions certified Tier 4 Final emissions compliant.
- Single-side Maintenance Design Quick, direct access to all filters. External fluid drain extensions allow fast, easy service. Ideal for Ground Heater applications and confined areas.
- Automatic safety shutdown system Monitors low oil pressure, high water temperature and battery charge via warning lamp display module.
- Excellent voltage regulation Power is controlled within ±2.5% of mean voltage. Self-regulated.
- Full load acceptance of standby namplate rating in a single step.
- Sound attenuated, weather resistant, steel housing provides operation at 65 dB(A) at 23 feet. Fully lockable enclosure allows safe unattended operation.

- E-coat primer with polyurethane enamel finish coat.
- Internal fuel tank Holds 6.6 gallons (25 liters).
- Brushless Generator Design Reduces services and maintenance requirements.
- Complete power panel Fully covered single phase receptacles allow fast and convenient hookup for most applications including temporary power boxes, tools and lighting equipment. All are NEMA standard.
- Complete generator instrumentation Includes 2-pole GFCI circuit breaker, AC voltmeter, hour meter, idle control switch, full power switch, warning lamp display, and ignition switch.
- Main Line Circuit Breaker Provides full panel GFCI protection, OSHA and NEC compliant, 25 Amp rating.

## **SPECIFICATIONS**

Generator Specifications		
Design	Revolving field, self-ventilated drip-proof, single bearing	
Armature Connection	Series	
Excitation	Solid State, Statically Excited System	
Phase	Single Phase (3-wire)	
Standby Output	7 KW (7 KVA)	
Prime Output	6 KW (6 KVA)	
Rated Voltage	120/240V	
Power Factor	1.0	
Voltage Regulation (No load to full load)	±2.5%	
Generator RPM	3600	
Frequency	60 Hz	
Winding Pitch	11/16	
No. of Poles	2	
No. of Leads	4	
Frequency Regulation: No Load to Full Load	3~5% under varying loads from no load to 100% rated load	
Frequency Regulation: Steady State	±2.5% of mean value for constant loads from no load to full load	
Insulation	Class F	
Sound Level dB(A) Full load at 23 feet	65	

Engine Specifications		
Make / Model	Kubota / Z482-E3B	
Emissions	EPA Tier 4 Final Certified	
Starting System	Electric	
Design	Vertical, 4-cycle, liquid cooled, diesel engine	
Displacement	29.23 in <sup>3</sup> (479 cc)	
No. cylinders	2	
Bore x Stroke	2.52 x 2.68 in. (64 x 68 mm)	
Gross Engine Power Output	12.5 hp (9.3 kW)	
Compression Ratio	23:1	
Engine Speed	3600 rpm	
Oil Capacity	.66 gallons (2.5 liters)	
Coolant Capacity	.74 gallons (2.8 liters)	
Starting System	Electric	
Battery	12V 35Ah x 1	

Fuel System		
Recommended Fuel	ASTM-D975-No.1 & No.2-D*	
Fuel Tank Capacity	6.6 gallons (25 liters)	
Fuel Consumption	gph	lph
At full load	0.69	2.6
At 3/4 load	0.55	2.1
At 1/2 load	0.48	1.8
At 1/4 load	0.37	1.4
* - Use ultra-low sulfur diesel fuel.		

Amperage		
Rated Voltage	Amps	
120 Volt	58.3 Max	
120 Volt	50 Continuous	
240 Volt	29.2 Max	
240 Volt	25 Continuous	

#### WARRANTY\*

 Kubota Engine

 12 months from date of purchase with unlimited hours or 24 months from date of purchase with 2000 hours (whichever occurs first).

 Generator

 24 months from date of purchase or 2000 hours (whichever occurs first).

 Trailer

12 months excluding normal wear items.

\*Refer to the express written, one-year limited warranty sheet for additional information.

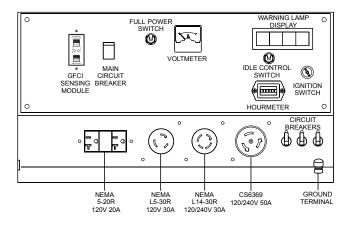
#### NOTICE

Specifications sheet is subject to change and is not intended for use in installation design.



#### **F**))) **MQ POWER DECIBEL LEVELS** Our soundproof housing (90) -Subway / truck traffic allows substantially lower operating noise levels than competitive (80) -Average city traffic design. WhisperWatts™ are at home on (70) -Inside car at 60 mph construction sites, in WhisperWatt<sup>™</sup>at 23 feet residential (60) — Air conditioner at 20 feet neighborhoods, and at hospitals - just about (50) — Normal conversation anywhere.

#### **GENERATOR OUTPUT PANEL**



#### **OPTIONAL GENERATOR FEATURES**

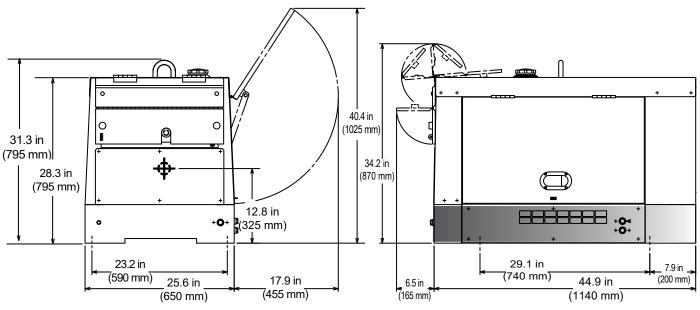
- Automatic Start/Stop Control Automatically starts and monitors generator during power failure when used in conjunction with a transfer switch.
- Jacket Water Heater For easy starting in cold climates.
- Solid State Battery Charger Provides fully automatic and self-adjusting charging to the generator's battery system.
- Fuel/Water Separator Effectively separates damaging condensation from fuel.
- Emergency Stop Switch When manually activated, shuts down generator in the event of an emergency.
- Trailer Mounted Package Highway legal trailer with electric brakes with single axle configuration. Extra capacity fuel tank is also available.

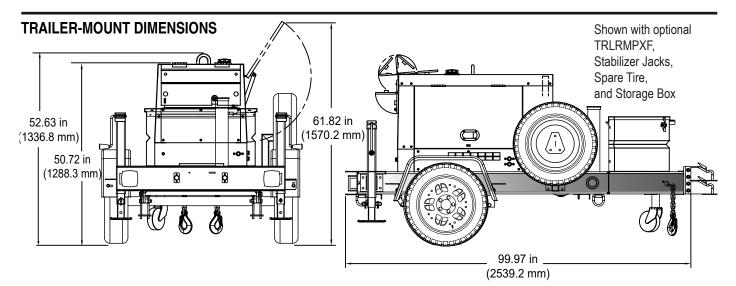
## **OPTIONAL FUEL CELL FEATURES**

Sub-base Cells (Single Wall or Double Wall) — Additional fuel cell for extended run time. Available in a variety of configurations.



#### SKID-MOUNT DIMENSIONS





DA7000SSA3 Weights*		DA7000SSA3 and TRLRMPXF Weights*	
Dry Weight	533 lbs. (242 kg)	Dry Weight (with TRLRMPXF)	1,041 lbs. (472 kg)
Wet Weight	597 lbs. (271 kg)	Wet Weight (with TRLRMPXF)	1,105 lbs. (501 kg)
Max. Lifting Point Capacity	2,910 lbs. (1,320 kg)		· · · · · · · · · · · · · · · · · · ·
* Weights do not include options		-	

do not include opu

#### Generator can be placed on MQ Trailer Models TRLR10W, TRLRMP, TRLRMPXF, and TRLR75XF2.

© COPYRIGHT 2020 MULTIQUIP INC. DA7000SSA3 Rev. #1 (01/19/21)

#### NOTICE

Features and Specifications are subject to change without notice.



#### MULTIQUIP 6141 Katella Avenue Suite 200 Cypress, CA 90630 310-537-3700 E-MAIL: mq@multiquip.com WEBSITE: www.multiquip.com