Model: GB3LED, GB3LEDB, GB3LEDC

This bulletin is provided for technical reference and service related updates. If you have any questions, comments or do not wish to receive these e-mails, please reply to this e-mail or call the Service Technical Support Group 800 478-1244.

TROUBLESHOOTING GLOBUG LIGHTING SYSTEMS



JLTIQUIP:





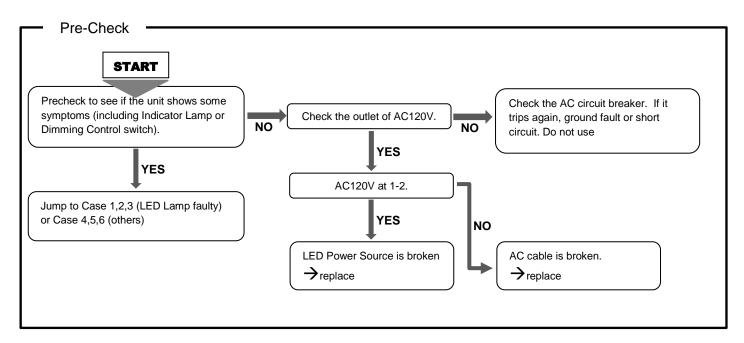
GB3LEDB

300W LED, Diffuser Balloon Light, Tripod Stand w/ 3-stage mast assembly

300W LED, Diffuser Balloon Light Assembly only – no stand 300W LED, Diffuser Balloon Light, Cart Mounted w/ 3-stage mast assembly

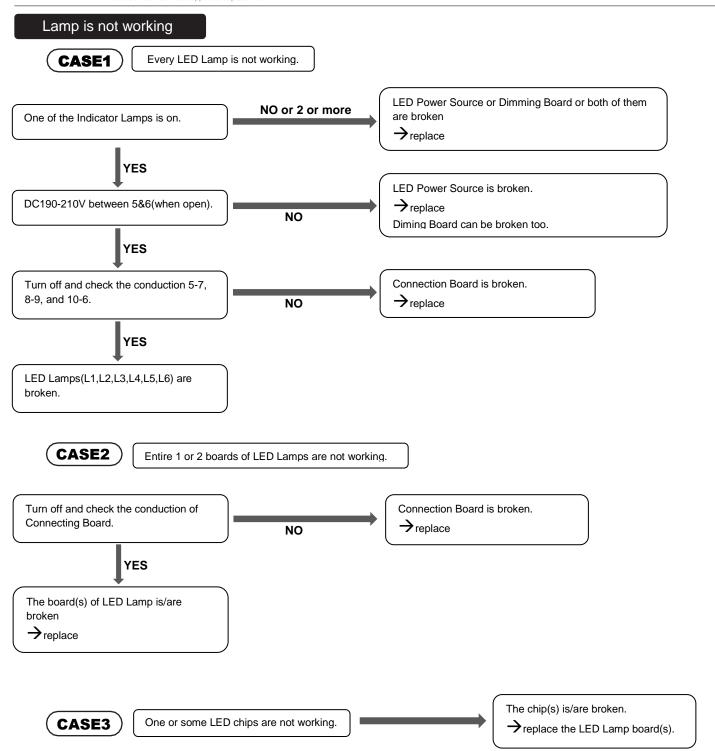
Faulty Operation Lamp

Please do not use other equipment while doing the test



Model: GB3LED, GB3LEDB, GB3LEDC

This bulletin is provided for technical reference and service related updates. If you have any questions, comments or do not wish to receive these e-mails, please reply to this e-mail or call the Service Technical Support Group 800 478-1244.



Model: GB3LED, GB3LEDB, GB3LEDC

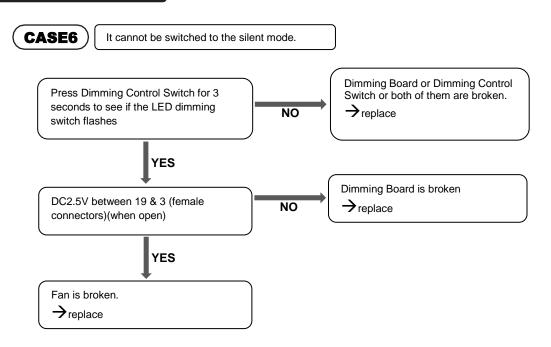
This bulletin is provided for technical reference and service related updates. If you have any questions, comments or do not wish to receive these e-mails, please reply to this e-mail or call the Service Technical Support Group 800 478-1244.

Fan is not operating Fan is not working CASE4 All LED Lamps are working (but not so Jump to Case 1. NO bright). YES DC24V between 3&4 (when open) LED Power Source is broken NO → replace YES Not successfully working yet. DC5V between 19&3 (female Dimming Board is broken connectors) (when open). →replace NO YES Fan is broken → replace Troubles on dimming control CASE5 Dimming Control Switch does not work Press Dimming Control Switch to Dimming Board or Dimming Control see if the Indicator Lamps switch to Switch or both of them are broken. "300W"⇒"200W"⇒"100W"⇒"OFF" → replace ⇒"300W"... NO YES Replace Dimming Board to see if the trouble is solved. Trouble remains. LED Power Source is broken replace

Model: GB3LED, GB3LEDB, GB3LEDC

This bulletin is provided for technical reference and service related updates. If you have any questions, comments or do not wish to receive these e-mails, please reply to this e-mail or call the Service Technical Support Group 800 478-1244.

Silent mode is broken

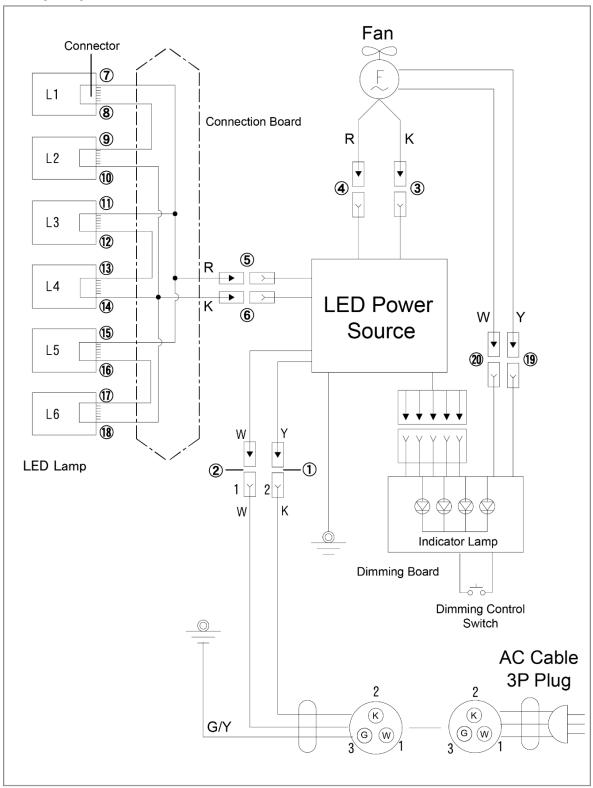


Continue to next page.....

Model: GB3LED, GB3LEDB, GB3LEDC

This bulletin is provided for technical reference and service related updates. If you have any questions, comments or do not wish to receive these e-mails, please reply to this e-mail or call the Service Technical Support Group 800 478-1244.

Wiring Diagram



R:RED

K: BLACK Y: YELLOW

W:WHITE

G/Y: GREEN/YELLOW